CLASSIC





12' x 20'



DRAWN BY:		
WHETSTONE, J	FENCE SUPPLY INC. 435 US HIGHWAY 8 SUNNYVALE, TX 75 www.fencesupplying	
CHECKED BY:	TITI F.	
BROWN, C	SHADE STRUCTURES - PERGOLA KITS	
DATE:		
1/9/2014		
CUSTOMER:	SERIES: CLASSIC	SHEET: 1 OF 10
	APPLICATION: RESIDENTIAL/COMMERCIAL	-

CLASSIC - 12' X 12'



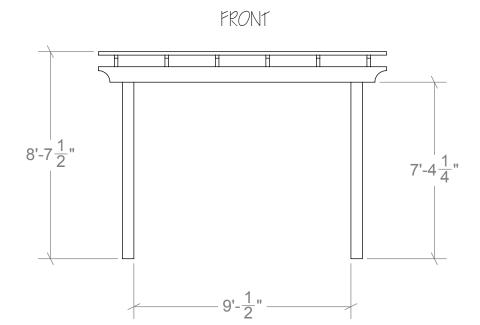
QTY	PART NUMBER	DESCRIPTION
23	2212CDRF	2 X 2 X 12 CEDAR - ROUGH
6	2612CDRF	2 X 6 X 12 CEDAR - ROUGH
4	2812CDRF	2 X 8 X 12 CEDAR - ROUGH
4	6610CDRF	6 X 6 X 10 CEDAR - ROUGH

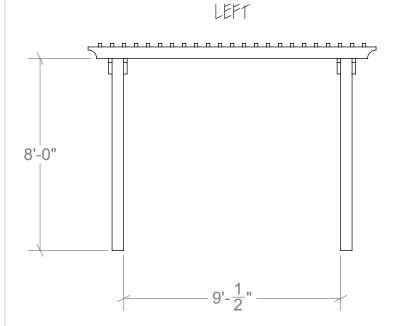
BILL OF MATERIALS



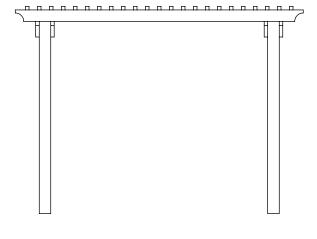
DRAWN BY: WHETSTONE, J	FENCE SUPPLY INC.	435 US HIGHWAY 80 SUNNYVALE, TX 75182 www.fencesupplyinc.com
BROWN, C DATE: 1/9/2014	SHADE STRUCTURES - PERGOLA KIT 12' X 12'	
CUSTOMER:	SERIES: CLASSIC APPLICATION: RESIDENTIAL/COMMERCIA	SHEET: 2 OF 10

CLASSIC - 12' X 12'







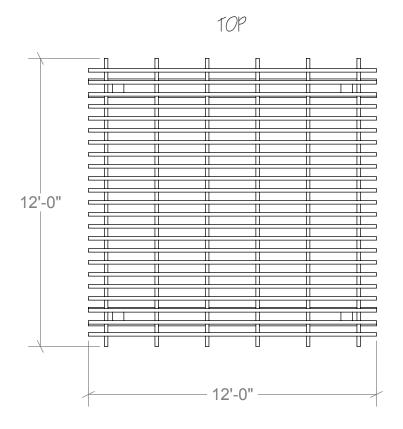


NOTE: ABOVE GRADE PORTION OF POSTS SHOWN. POSTS SHOULD BE INSTALLED 2' BELOW GRADE. CONTACT A REP FOR INSTALLATION ASSISTANCE.



DRAWN BY: WHETSTONE, J	FENCE SUPPLY INC.	435 US HIGHWAY 80 SUNNYVALE, TX 75182 www.fencesupplyinc.com
BROWN, C DATE: 1/9/2014	SHADE STRUCTURES - PE 12' X 12'	ERGOLA KIT
CUSTOMER:	SERIES: CLASSIC APPLICATION: RESIDENTIAL/COMMERCIA	SHEET: 3 OF 10

CLASSIC - 12' X 12'



BULLNOSE	STANDARD	
CHAMFER	OGEE	
CURVE	COLONIAL	

END PROFILES



DRAWN BY: WHETSTONE, J	FENCE SUPPLY INC.	435 US HIGHWAY 80 SUNNYVALE, TX 75182 www.fencesupplyinc.com
CHECKED BY: BROWN, C DATE: 1/9/2014	SHADE STRUCTURES - PI 12' X 12'	ERGOLA KIT
CUSTOMER:	SERIES: CLASSIC	SHEET: 4 OF 10
	APPLICATION: RESIDENTIAL/COMMERCIA	NL

CLASSIC - 12' X 16'



QTY	PART NUMBER	DESCRIPTION
23	2216CDRF	2 X 2 X 16 CEDAR - ROUGH
8	2612CDRF	2 X 6 X 12 CEDAR - ROUGH
4	2816CDRF	2 X 8 X 16 CEDAR - ROUGH
6	6610CDRF	6 X 6 X 10 CEDAR - ROUGH

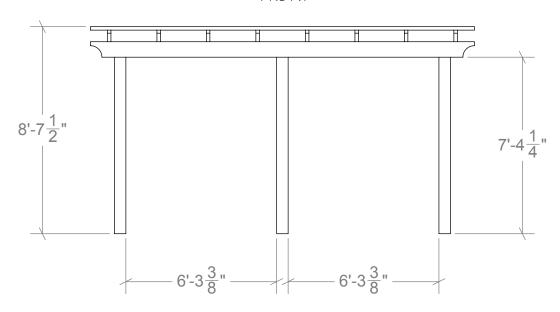
BILL OF MATERIALS



DRAWN BY: WHETSTONE, J	FENCE SUPPLY INC.	435 US HIGHWAY 80 SUNNYVALE, TX 75182 www.fencesupplyinc.com
BROWN, C DATE: 1/9/2014	TITLE: SHADE STRUCTURES - PE 12' X 16'	ERGOLA KIT
CUSTOMER:	SERIES: CLASSIC APPLICATION: RESIDENTIAL/COMMERCIA	SHEET: 5 OF 10

CLASSIC - 12' X 16'

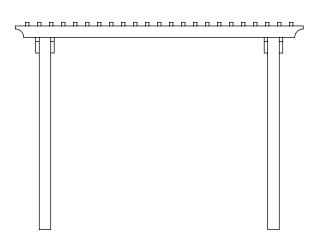
FRONT



LEFT

8'-0"

RIGHT

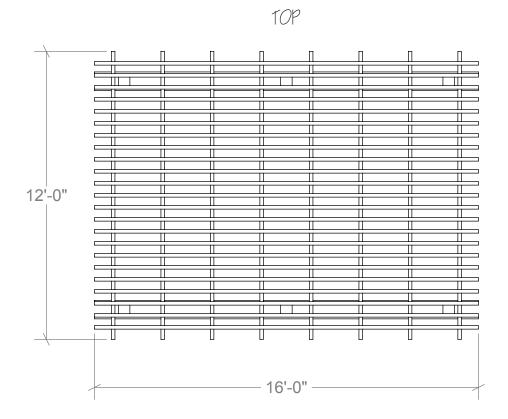


NOTE: ABOVE GRADE PORTION OF POSTS SHOWN. POSTS SHOULD BE INSTALLED 2' BELOW GRADE. CONTACT A REP FOR INSTALLATION ASSISTANCE.



DRAWN BY: WHETSTONE, J	FENCE SUPPLY INC.	435 US HIGHWAY 80 SUNNYVALE, TX 75182 www.fencesupplyinc.com
BROWN, C	SHADE STRUCTURES - PERGOLA KIT 12' X 16'	
1/9/2014		
CUSTOMER:	SERIES: CLASSIC	SHEET: 6 OF 10
	APPLICATION: RESIDENTIAL/COMMERCIA	AL

CLASSIC - 12' X 16'



BULLNOSE	STANDARD	
CHAMFER	OGEE	
CURVE	COLONIAL	

END PROFILES



DRAWN BY: WHETSTONE, J	FENCE SUPPLY INC.	435 US HIGHWAY 80 SUNNYVALE, TX 75182 www.fencesupplyinc.com
BROWN, C DATE: 1/9/2014	SHADE STRUCTURES - PE 12' X 16'	ERGOLA KIT
CUSTOMER:	SERIES: CLASSIC APPLICATION: RESIDENTIAL/COMMERCIA	SHEET: 7 OF 10

CLASSIC - 12' X 20'



QTY	PART NUMBER	DESCRIPTION
23	2220CDRF	2 X 2 X 20 CEDAR - ROUGH
10	2612CDRF	2 X 6 X 12 CEDAR - ROUGH
4	2820CDRF	2 X 8 X 20 CEDAR - ROUGH
6	6610CDRF	6 X 6 X 10 CEDAR - ROUGH

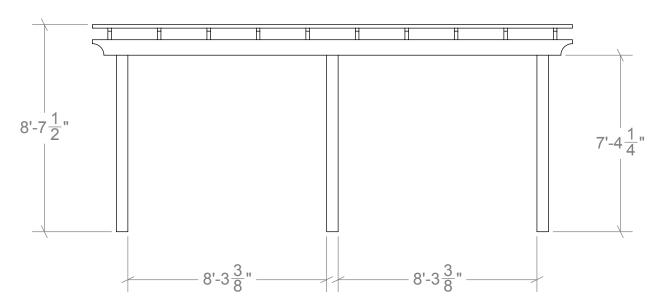
BILL OF MATERIALS



DRAWN BY: WHETSTONE, J	FENCE SUPPLY INC.	435 US HIGHWAY 80 SUNNYVALE, TX 75182 www.fencesupplyinc.com
BROWN, C DATE: 1/9/2014	TITLE: SHADE STRUCTURES - PERGOLA KIT 12' X 20'	
CUSTOMER:	SERIES: CLASSIC APPLICATION: RESIDENTIAL/COMMERCIA	SHEET: 8 OF 10

CLASSIC - 12' X 20'

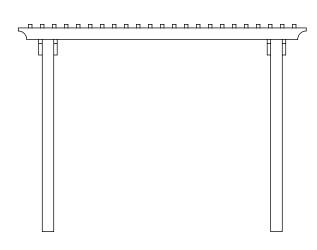
FRONT



LEFT

8'-0"

RIGHT

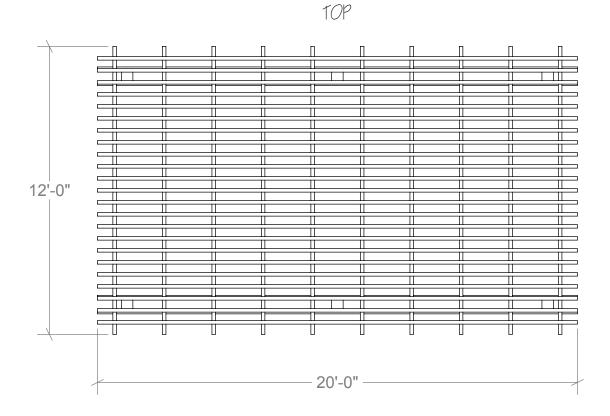


NOTE: ABOVE GRADE PORTION OF POSTS SHOWN. POSTS SHOULD BE INSTALLED 2' BELOW GRADE. CONTACT A REP FOR INSTALLATION ASSISTANCE.



DRAWN BY: WHETSTONE, J	FENCE SUPPLY INC.	435 US HIGHWAY 80 SUNNYVALE, TX 75182 www.fencesupplyinc.com
CHECKED BY: BROWN, C DATE:	SHADE STRUCTURES - PERGOLA KIT	
1/9/2014	12' X 20'	
CUSTOMER:	SERIES: CLASSIC	SHEET: 9 OF 10
	APPLICATION: RESIDENTIAL/COMMERCIAL	

CLASSIC - 12' X 20'



BULLNOSE	STANDARD	
CHAMFER	OGEE	
CURVE	COLONIAL	

END PROFILES



DRAWN BY: WHETSTONE, J	FENCE SUPPLY INC.	435 US HIGHWAY 80 SUNNYVALE, TX 75182 www.fencesupplyinc.com	
CHECKED BY: BROWN, C	SHADE STRUCTURES - PERGOLA KIT 12' X 20'		
DATE: 1/9/2014			
CUSTOMER:	SERIES: CLASSIC	SHEET: 10 OF 10	
	APPLICATION: RESIDENTIAL/COMMERCIA	L	